# LSC

## Understanding the FFT<sup>TM</sup> Performance Report



Host: Jackie Guzman

Facilitator: Carolina Rendon

Nov 13, 2019



## Housekeeping

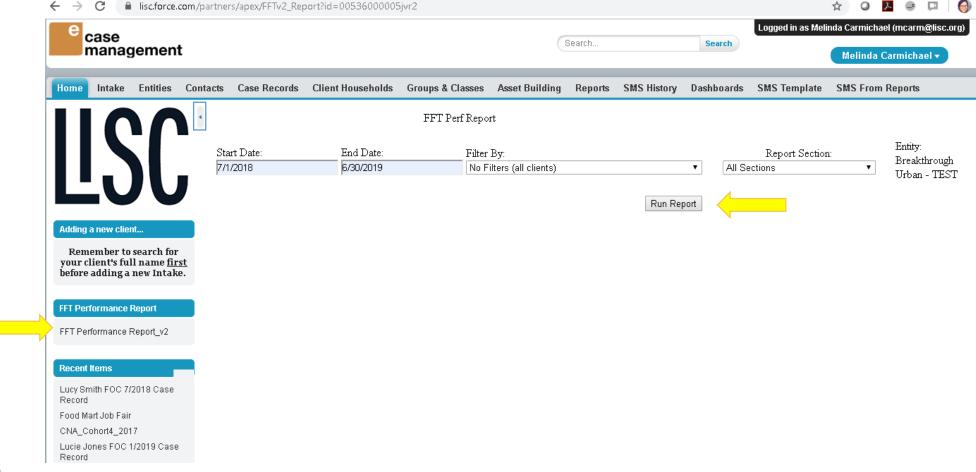
- This webinar is being recorded
- Copy of the slide deck will be available on our FOC website (<u>http://www.FOC-Network.org/</u>)
- All lines have been muted to reduce background noise
- We will take questions at the end of the session
- Please write in questions into the chat box
- Send any unanswered questions to your local program officer, or the support desk fftfocsupport@lisc.org.

## **Agenda**

- I. Welcome and Introductions
- II. Performance Report Overview
- III. Outcomes by Program Areas Review
- IV. Q&A Session





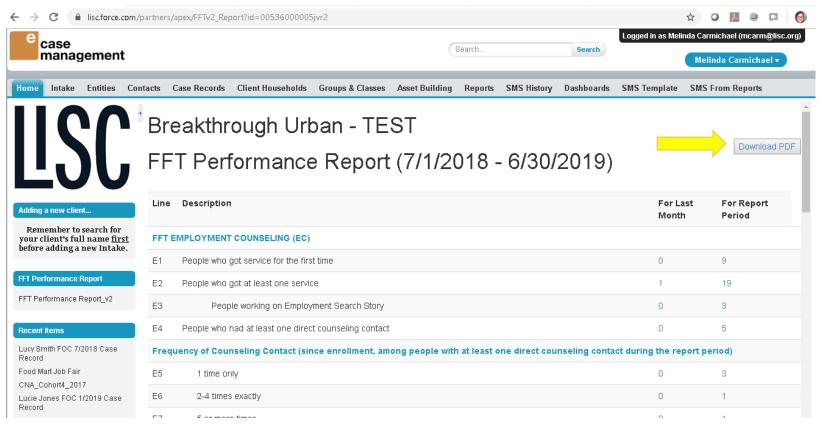


Tip:

Make sure the <u>left panel</u> is expanded by clicking on the blue arrow button.

### **FFT**<sup>TM</sup> Performance Report





#### **PDF Sample**

Breakthrough Urban - TEST

FFT Performance Report (7/1/2018 - 6/30/2019)

Line	Description	For Last Month	For Report Period
FFT E	MPLOYMENT COUNSELING (EC)		
E1	People who got service for the first time	0	9
E2	People who got at least one service	1	19
E3	People working on Employment Search Story	0	3
E4	People who had at least one direct counseling contact	0	5
	ency of Counseling Contact (since enrollment, among people with at ct during the report period)	least one direc	t counseling
E5	1 time only	0	3
		_	

#### Tip:

Wait until the report is fully loaded to download the PDF copy.

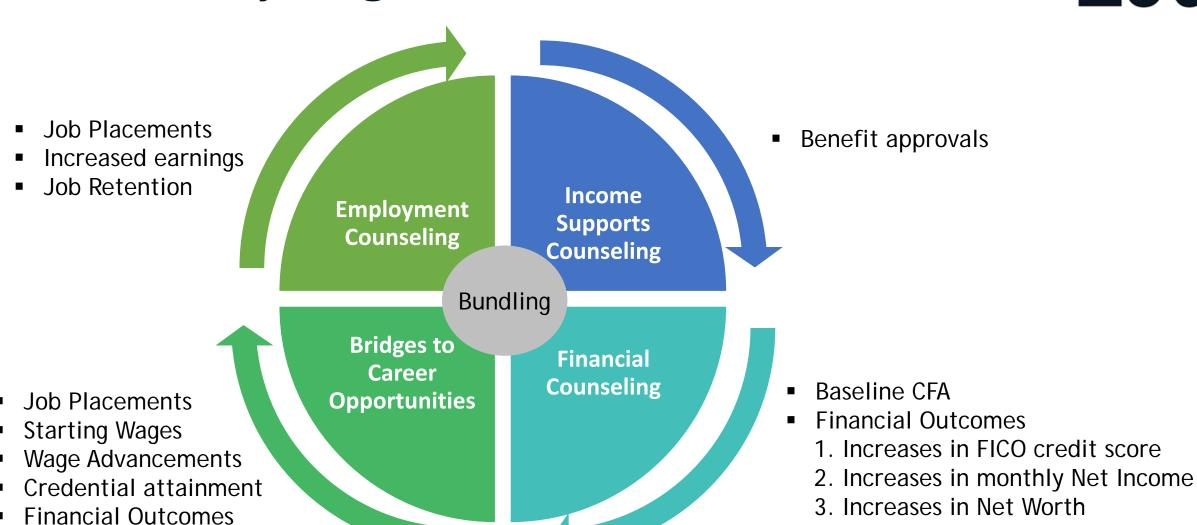
### **FFT**<sup>TM</sup> Performance Report



- 1. Employment Counseling (EC)
  - 1a. Bridges to Career Opportunities
- 2. Income Supports Counseling (ISC)
- 3. Financial Counseling (FC)
- 4. Digital Literacy
- 5. Workshop/Classes
- 6. Overall Participation
- 7. Demographics

### **Outcomes by Program Areas**









Sample Color Coded Perf Report: Through this exercise, we hope you will gain familiarity and ease with the report. The FFT<sup>TM</sup> Performance Report may be overwhelming for those who are unfamiliar with it. However, over time and with practice, this report will become a valuable tool for managing and evaluating your program.

## **Example:**



Sample	FOC				
FFT Perf	ormance Report (07/01/2018 - 06/30/2019)				
Line#	FFT Employment Counseling (EC)	For the last month	For the report		
FFT EMPLOYMENT COUNSELING (EC)					
E1	People who got service for the first time	37	198		
E2	People who got at least one service	203	445		
E3	People working on Employment Search Story	43	251		
E4	People who had at least one direct counseling contact	99	362		
	Frequency of Counseling Contact (since enrollment, among people with at least one direct				
	counseling contact during the report period)				
E5	1 time only	11	59		
E6	2-4 times exactly	49	191		
E7	5 or more times	39	112		
	Employment Outcomes				
E8	People with an increase in earnings	20	146		
E9	People with an increase in wages (in same job OR from one job to another)	2	80		
E10	People with an increase in hours (in same job OR from one job to another)	4	63		
E11	People placed in jobs (subsidized or unsubsidized)	19	129		
	People with subsequent BUDGETs completed for last increase in earnings during report				
E12	period	18	73		
E13	People with Net Income going up	3	61		
E14	People placed in jobs (all types)	19	129		
E15	People placed in unsubsidized jobs	18	121		
E16	Median hourly wage for last placement	\$12.75	\$12.00		
E17	Average hourly wage for last placement	\$13.99	\$12.36		
E18	Placements during the report period due for any retention verification	0	47		

## Thank you!

Resources Link: <a href="http://www.foc-network.org/eto-legacy-for-foc-salesforce.html">http://www.foc-network.org/eto-legacy-for-foc-salesforce.html</a>

